SYMPOSIUM

organized in the framework of the annual conference 'Pathways

to Prosperity'

November 15, 2017

Developing Immigrants' Literacy and Essential Skills

Overall profile of the participants



Presented by: M. Serge Nadeau, principal investigator

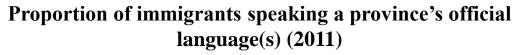
Training centres

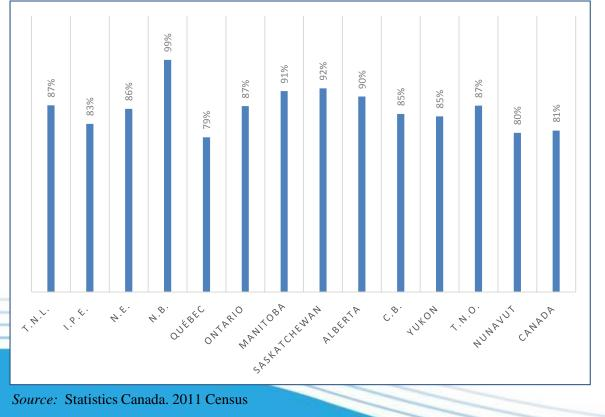
Number of immigrants (2014) **Centers offering ACE training and partner** centres 300 000 Number of 260 411 Number of % of % of 250 000 **Province** training partner Total Total 200 000 centres centres 150 000 N.S. 33 3 11.1 10.5 95 828 100 000 N.B. 12 3.8 2 7.4 52 537 35 174 50 292 50 000 37.0 Quebec 108 34.4 10 16 22411 826 1 628 2 668 2 838 901 Ontario 29.6 0 76 8 24.2 Maritoba Canada N.F. 5askatchenan Quebec Ontario Alberta ¢..... Manitoba 42 3.7 13.4 1 B.C. 43 3 11.1 13.7 **Total** 314 100.0 27 100.0

Source: Cansim Table 051-0037.

Although Quebec is the province that attracts the third most immigrants in Canada, it is the province for which we identified the most training centres offering literacy and essential skills programs.

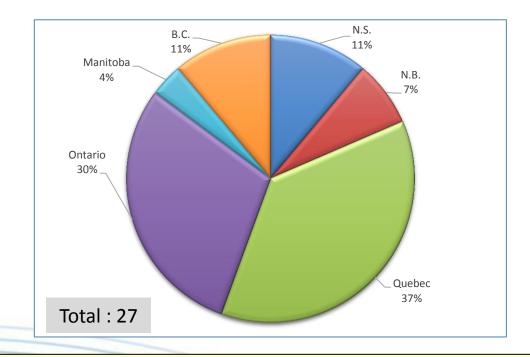
Quebec is the province where the proportion of immigrants speaking the official language(s) is the lowest





Partner Centres

Breakdown of the partner centers

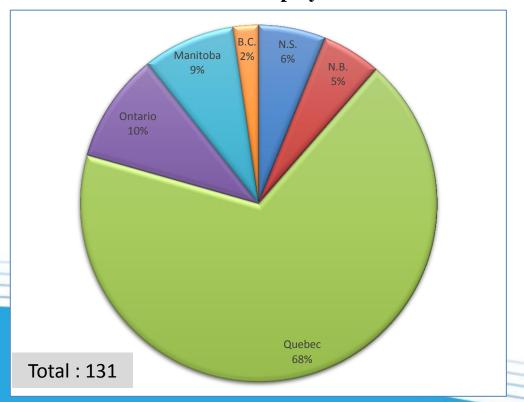


- Of the 314 training centres identified, 27 participated in the action research.
 - Ten are in Quebec, eight in Ontario and one in Manitoba.

Employers followed

A total of 131 employers participated in the action research.

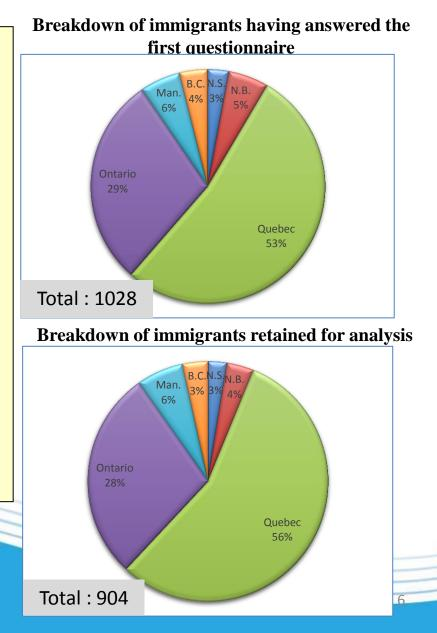
More than two thirds were in Quebec.



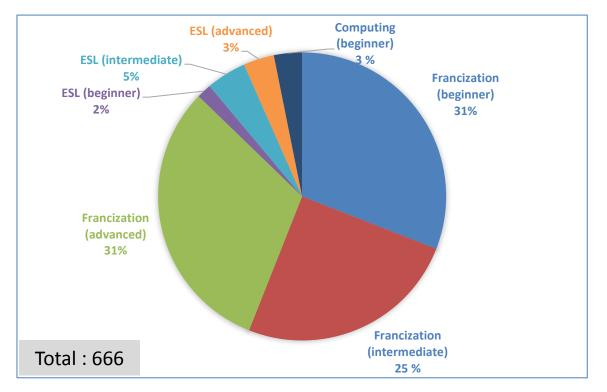
Breakdown of the employers followed

Immigrant participants in the action research

- A total of 1028 immigrants completed the first questionnaire, with more than half of them being from Quebec.
- Of these individuals, 904 were retained for analysis, with more than half of them being from Quebec.
- Given the small number of immigrant participants retained for some provinces, data have to be combined.
 - Data from Nova Scotia and New Brunswick were combined to form a group.
 - Data from Manitoba and British Columbia were combined to form another group.



Training followed



Breakdown of training followed

In total, questionnaires from 666 immigrant participants who received training were retained for analysis.

The vast majority (about 87 percent) of these participants took Francization training.



Diversity is **people**

We are at your disposal should you need addition information. Actions interculturelles de développement et d'éducation (AIDE) 465, rue Lawford, Sherbrooke (Québec) J1G 2C2 Telephone : 1 819 822-4180 Fax : 1 819 822-4415 Website : <u>www.aide.org</u> E-mail address : aide@aide.org