SYMPOSIUM

organized in the framework of the annual conference 'Pathways to Prosperity'

November 15, 2017

Developing Immigrants' Literacy and Essential Skills

Summary of the Background Report on Nova Scotia



Presented by:

<mark>ons Interculturelles</mark> de Développement et d'Éduca

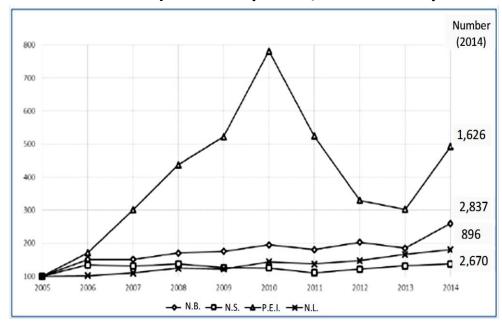
Topics

- Immigration in Nova Scotia
- Francophone immigrants in Nova Scotia
 - Education
 - Employment
 - Income
- Statistics on the training centres identified in the province
- A profile of the participants in the action research.

Immigration is relatively stable

- In recent years, Nova Scotia has been the Atlantic province with the slowest growth in immigration.
- An ambitious immigration strategy has been put forward in response to demographic challenges: increase the number of immigrants to around 10,000 by 2020 (almost 4 times the amount in 2014).

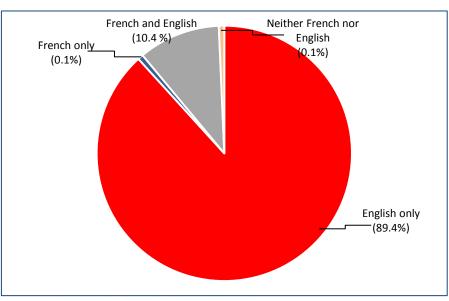
Number of permanent residents settling in the Atlantic provinces (Index, 2005 = 100)



Source : Citizenship and Immigration Canada, $2016\,$

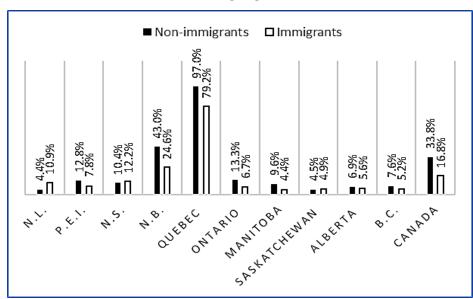
The proportion of immigrants that speak French is very low

Breakdown of immigrants in Nova Scotia according to the language spoken



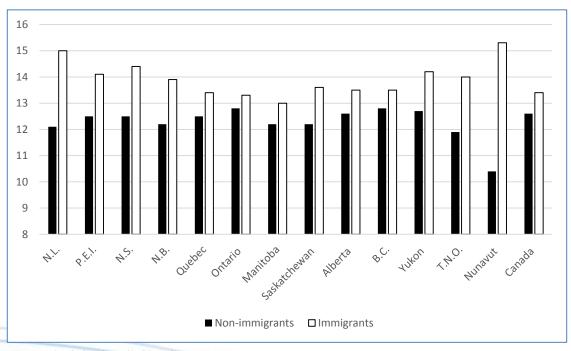
Source: Statistics Canada, 2011 Census

Proportion of individuals who can speak French



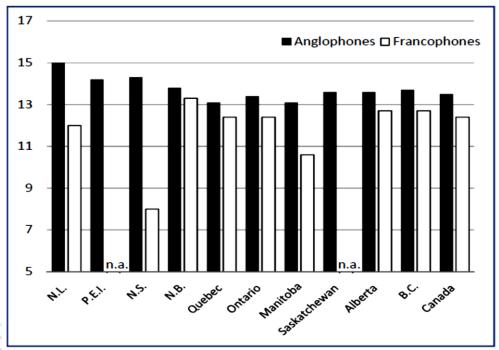
The most educated immigrants among Canadian provinces

Average number of years of schooling



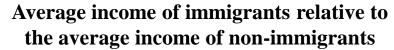
However, unilingual Francophone immigrants are the least educated

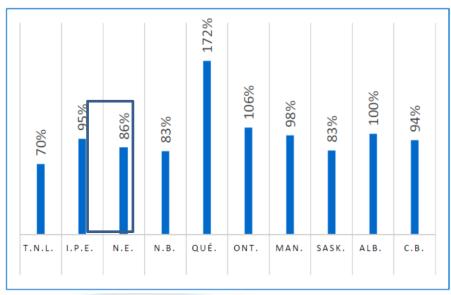
Average number of years of education of unilingual immigrants

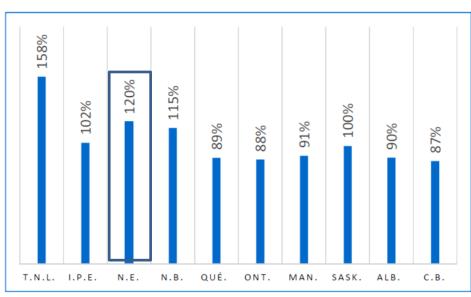


Among the most prosperous immigrants in Canada

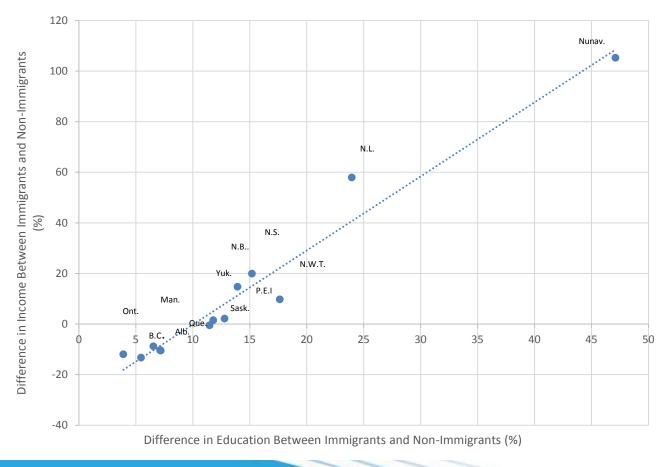
Immigrant unemployment rate relative to the non-immnigrant unemployment rate



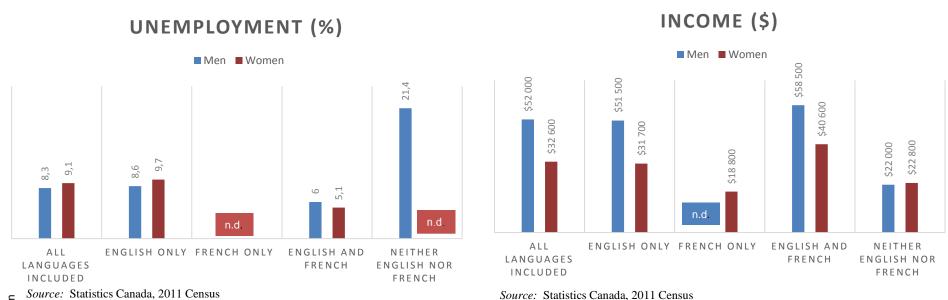




The relationship between average schooling and average incomes for immigrants



However, again, it varies between immigrant groups



- The average income of men immigrants is generally much higher than that of women immigrants.
- Immigrants who speak French and English earn by far the highest salaries.
- The average income of unilingual Francophone immigrants is much less than that of unlingual Anglophone immigrants.
 - This certainly is partly due to the fact that unilingual Francophone immigrants in Nova Scotia are much less educated than other immigrants.

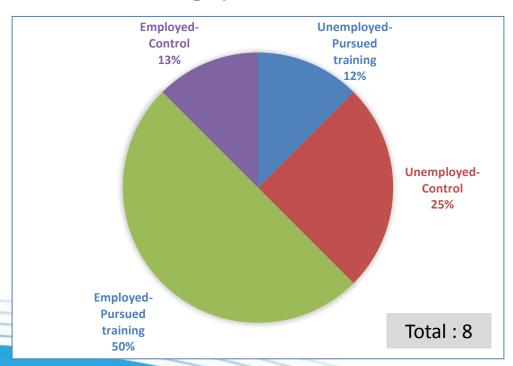
Identified Training centers and partners

- 33 training centres in literacy and essential skills were identified in Nova Scotia.
- Three partners participated in the action research:
 - Immigrant Services Association of Nova Scotia (ISANS), Halifax;
 - Immigration Francophone Nouvelle-Écosse, Halifax;
 and
 - Université Sainte-Anne, Campus de Halifax, Pointede-l'Église.

Employers followed

• In total, eight employers were followed

Breakdown of employers followed (Nova-Scotia)

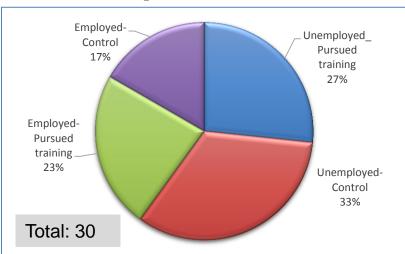


erculturelles de Développement et d'Éducation

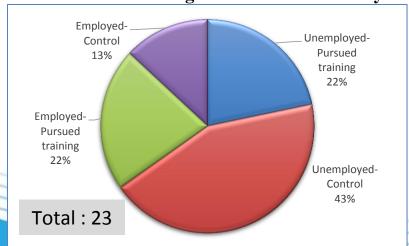
Immigrants participating in the action research

- In total, 30 immigrants responded to the first questionnaire.
- Of these, 23 were retained for analysis.
- The largest immigrant group that answered the first questionnaire and was retained for analysis is the Unemployed- Control group.

Breakdown of immigrants who answered the first questionnaire



Breakdown of immigrants retained for analysis



Training pursued

Breakdown of the types of training pursued in Nova Scotia

Training	Unemployed—Took training	Employed—Took training
Francization (Beginner)	0	0
Francization (Intermediate)	0	0
Francization (Advanced)	0	0
English as a Second Language (Beginner)	0	0
English as a Second Language (Intermediate)	5	5
English as a Second Langue (Advanced)	0	0
Computing (Beginner)	0	0
Total	5	5

 All of the training pursued in Nova Scotia (and retained for analysis) is in English as a Second Language (Intermediate level).



We are at your disposal should you need addition information.

Actions interculturelles de développement et d'éducation (AIDE)

465, rue Lawford, Sherbrooke (Québec) J1G 2C2

Telephone : 1 819 822-4180 Fax : 1 819 822-4415 Website : <u>www.aide.org</u>

E-mail address: aide@aide.org